



Immingham Green Energy Terminal

TR030008

Volume 4

4.4 Illustrative Sections and Elevations

Planning Act 2008

Regulation 5(2)(o)

Infrastructure Planning (Applications: Prescribed Forms and Procedure) Regulations 2009

September 2023

Infrastructure Planning

Planning Act 2008

The Infrastructure Planning (Applications: Prescribed Forms and Procedure) Regulations 2009

Immingham Green Energy Terminal Development Consent Order 2023

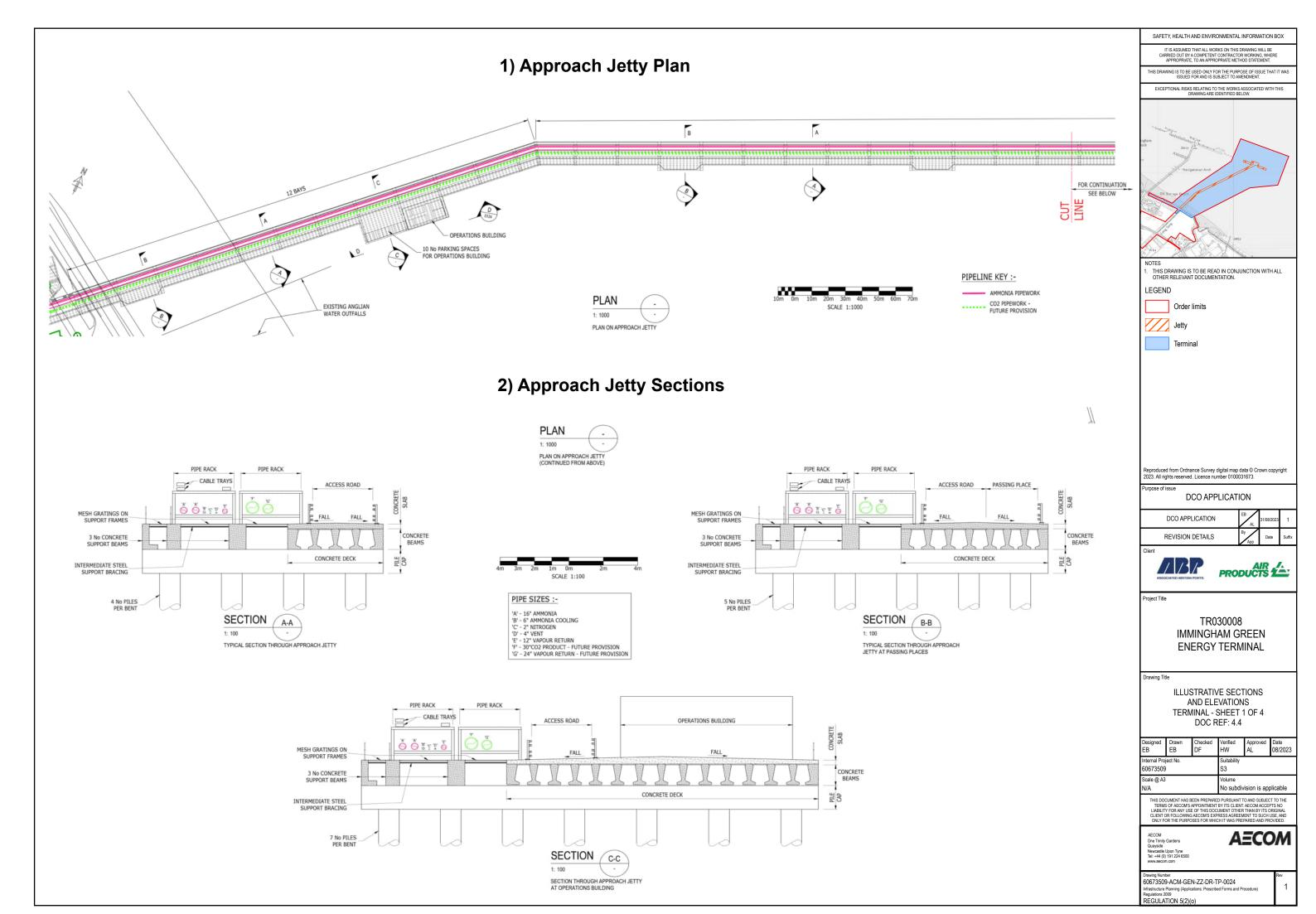
4.4 Illustrative Sections and Elevations

Regulation Reference	APFP Regulation 5(2)(o)
Planning Inspectorate Case Reference	TR030008
Application Document Reference	TR030008/APP/4.4
Author	Associated British Ports
	Air Products BR

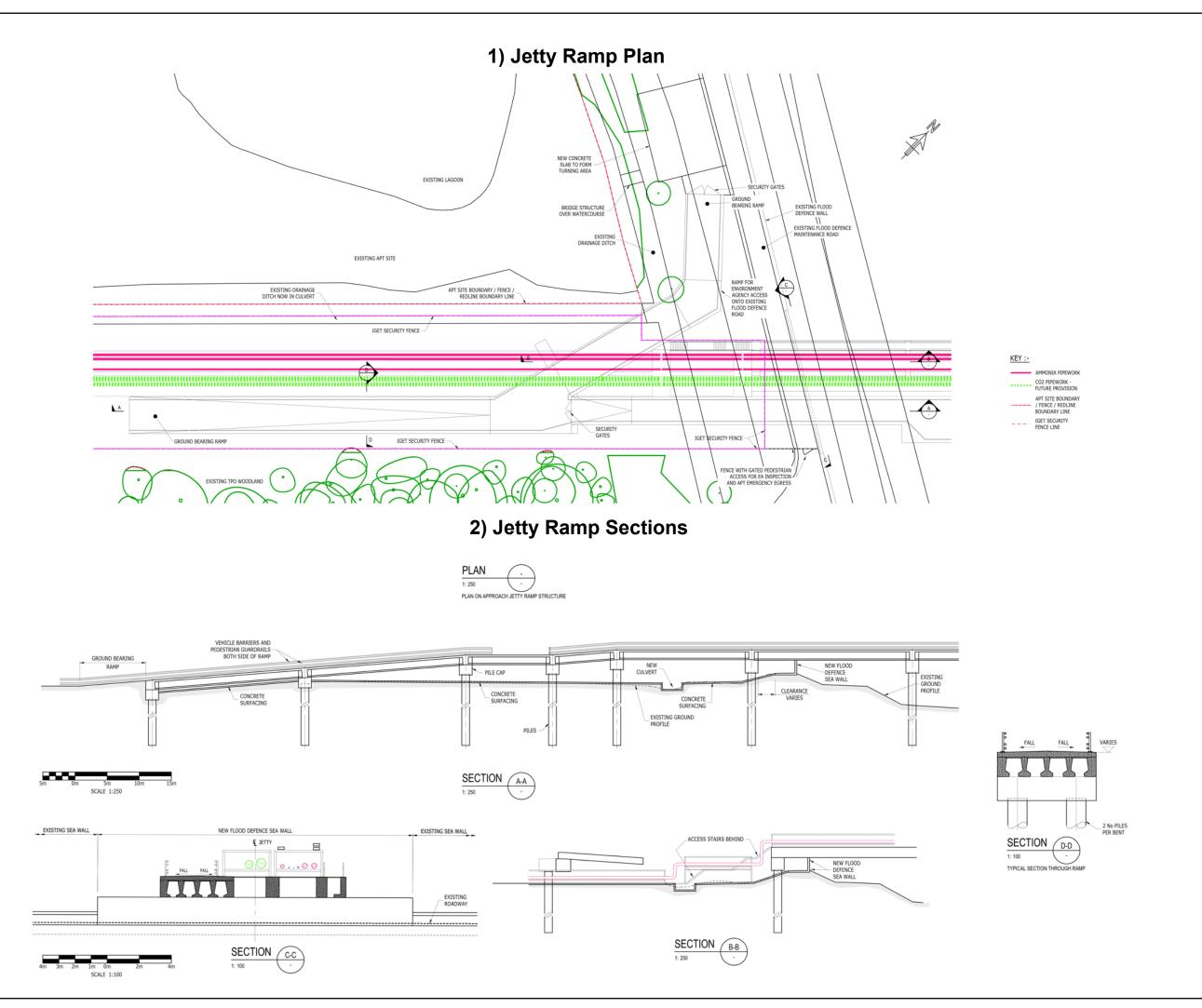
Version	Date	Status of Version
Revision 1	21st September 2023	DCO Application

Schedule of plans included in this application document

Drawing ID	Drawing Title
60673509-ACM-GEN-ZZ-DR-TP-0024	ILLUSTRATIVE SECTIONS AND ELEVATIONS TERMINAL - SHEET 1 OF 4
60673509-ACM-GEN-ZZ-DR-TP-0025	ILLUSTRATIVE SECTIONS AND ELEVATIONS TERMINAL - SHEET 2 OF 4
60673509-ACM-GEN-ZZ-DR-TP-0057	ILLUSTRATIVE SECTIONS AND ELEVATIONS TERMINAL - SHEET 3 OF 4
60673509-ACM-GEN-ZZ-DR-TP-0058	ILLUSTRATIVE SECTIONS AND ELEVATIONS TERMINAL - SHEET 4 OF 4
60673509-ACM-GEN-ZZ-DR-TP-0026	ILLUSTRATIVE SECTIONS AND ELEVATIONS - EAST PLOT – HYDROGEN PRODUCTION
60673509-ACM-GEN-ZZ-DR-TP-0027	ILLUSTRATIVE SECTIONS AND ELEVATIONS - EAST PLOT – HYDROGEN STORAGE
60673509-ACM-GEN-ZZ-DR-TP-0028	ILLUSTRATIVE SECTIONS AND ELEVATIONS - WEST PLOT



SAFETY HEALTH AND ENVIRONMENTAL INFORMATION BOX HIS DRAWING IS TO BE USED ONLY FOR THE PURPOSE OF ISSUE THAT IT W ISSUED FOR AND IS SUBJECT TO AMENDMENT. EXCEPTIONAL RISKS RELATING TO THE WORKS ASSOCIATED WITH THIS DRAWING ARE IDENTIFIED BELOW. 1) Approach Jetty and Jetty Head Plan THIS DRAWING IS TO BE READ IN CONJUNCTION WITH ALL OTHER RELEVANT DOCUMENTATION. LEGEND Order limits FOR CONTINUATION E SEE ABOVE 2) Approach Jetty and Jetty Head Sections Reproduced from Ordnance Survey digital map data @ Crown copyright 2023. All rights reserved. Licence number 0100031673. DCO APPLICATION PLAN REVISION DETAILS PLAN ON APPROACH JETTY PRODUCTS 2 (CONTINUED FROM ABOVE) PIPE RACK PIPE RACK PIPE RACK PIPE RACK CABLE TRAYS CABLE TRAYS ACCESS ROAD ACCESS ROAD PASSING PLACE TR030008 MESH GRATINGS ON SUPPORT FRAMES MESH GRATINGS ON SUPPORT FRAMES IMMINGHAM GREEN **ENERGY TERMINAL** CONCRETE BEAMS 3 No CONCRETE 3 No CONCRETE BEAMS SUPPORT BEAMS SUPPORT BEAMS CONCRETE DECK CONCRETE DECK PILE PILE INTERMEDIATE STEEL INTERMEDIATE STEEL SUPPORT BRACING SUPPORT BRACING ILLUSTRATIVE SECTIONS AND ELEVATIONS TERMINAL - SHEET 2 OF 4 PIPE SIZES :-DOC REF: 4.4 4 No PILES 5 No PILES 'A' - 16" AMMONIA 'B' - 6" AMMONIA COOLING SECTION B-B SECTION 'C' - 2" NITROGEN 'D' - 4" VENT 'F' - 12" VAPOUR RETURN 'F' - 30"CO2 PRODUCT - FUTURE PROVISION 'G' - 24" VAPOUR RETURN - FUTURE PROVISION TYPICAL SECTION THROUGH APPROACH JETTY TYPICAL SECTION THROUGH APPROACH Scale @ A3 JETTY AT PASSING PLACES **AECOM** Drawing Number 60673509-ACM-GEN-ZZ-DR-TP-0025 gulations 2009 EGULATION 5(2)(o



SAFETY, HEALTH AND ENVIRONMENTAL INFORMATION BOX

IT IS ASSUMED THAT ALL WORKS ON THIS DRAWING WILL BE
CARRIED OUT BY A COMPETENT CONTRACTOR WORKING, WHERE
APPROPRIATE, TO AN APPROPRIATE METHOD STATEMENT.

THIS DRAWING IS TO BE USED ONLY FOR THE PURPOSE OF ISSUE THAT IT WAISSUED FOR AND IS SUBJECT TO AMENDMENT.

EXCEPTIONAL RISKS RELATING TO THE WORKS ASSOCIATED WITH THIS DRAWING ARE IDENTIFIED BELOW.



NOTES

THIS DRAWING IS TO BE READ IN CONJUNCTION WITH ALL OTHER RELEVANT DOCUMENTATION.

LEGEND

Order limits

Jetty

Terminal

Reproduced from Ordnance Survey digital map data $\ @$ Crown copyright 2023. All rights reserved. Licence number 0100031673.

Purpose of issue

DCO APPLICATION

 DCO APPLICATION
 EB AL 31,08/2023

 REVISION DETAILS
 By Date

nt .



Project Title

TR030008 IMMINGHAM GREEN ENERGY TERMINAL

Drawing Tit

ILLUSTRATIVE SECTIONS AND ELEVATIONS TERMINAL - SHEET 3 OF 4 DOC REF: 4.4

Designed EB	Drawn EB	Checked DF	Verified HW		Date 08/2023
Internal Project No. 60673509			Suitability S3		
Scale @ A3 N/A			Volume No subdivision is applicable		

THIS DOCUMENT HAS BEEN PREPARED PURSUANT TO AND SUBJECT TO THE TERMS OF AECOMYS APPOINTMENT BY ITS CLIENT. AECOM ACCEPTS NO LIBBILITY FOR MY USE OF THIS DOCUMENT OTHER THAN BY ITS ORIGINAL CLIENT OR FOLLOWING AECOMYS EXPRESS AGREEMENT TO SUCH USE, AND ONLY FOR THE PURPOSES FOR WHICH IT WAS PREPARED AND PROVIDED.

AECOM One Trinity Gardens Quayside Newcastle Upon Tyr **AECOM**

Drawing Number
60673509-ACM-GEN-ZZ-DR-TP-0057
Infrastructure Planning (Applications: Prescribed Forms and Procedure
Regulations 2009
REGULATION 5(2)(o)

1

1) Jetty Berth Elevation BREASTING DOLPHIN 1 3 No MARINE W/C, OFFICE AND QUICK RELEASE HOOK NAVIGATION MOORING EQUIPMENT LIGHTS (TYP.) FENDER PANEL - AND FENDER UNITS (TYP.) 2 No FENDER PANELS AND FENDER UNITS ON MONOPILES SECTION B-B ELEVATION ON FRONT OF JETTY HEAD, LOADING PLATFORM, BREASTING AND MOORING DOLPHINS. SCALE 1:500

SAFETY HEALTH AND ENVIRONMENTAL INFORMATION BOX

IT IS ASSUMED THAT ALL WORKS ON THIS DRAWING WILL BE CARRIED OUT BY A COMPETENT CONTRACTOR WORKING, WHERE APPROPRIATE, TO AN APPROPRIATE METHOD STATEMENT.

THIS DRAWING IS TO BE USED ONLY FOR THE PURPOSE OF ISSUE THAT IT WA ISSUED FOR AND IS SUBJECT TO AMENDMENT.

EXCEPTIONAL RISKS RELATING TO THE WORKS ASSOCIATED WITH THIS DRAWING ARE IDENTIFIED BELOW.



THIS DRAWING IS TO BE READ IN CONJUNCTION WITH ALL OTHER RELEVANT DOCUMENTATION.

LEGEND

Order limits

Reproduced from Ordnance Survey digital map data © Crown copyright 2023. All rights reserved. Licence number 0100031673.

DCO APPLICATION

REVISION DETAILS



Project Title

TR030008 IMMINGHAM GREEN **ENERGY TERMINAL**

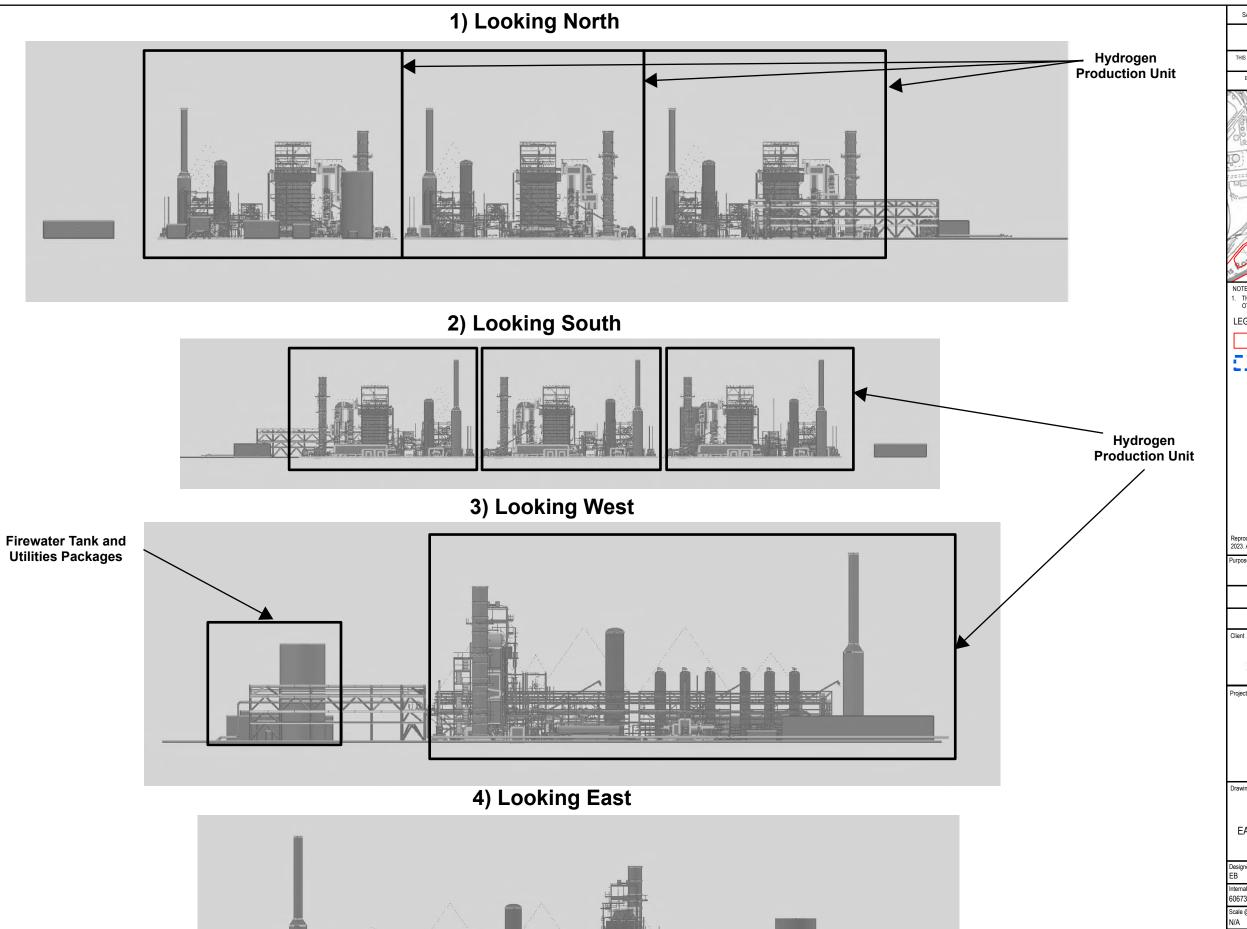
ILLUSTRATIVE SECTIONS AND ELEVATIONS TERMINAL - SHEET 4 OF 4 DOC REF: 4.4

Designed EB	Drawn EB	Checked DF	Verified HW		Date 08/2023	
Internal Project No. 60673509			Suitability S3			
Scale @ A3 N/A		Volume No subdivision is applicable				

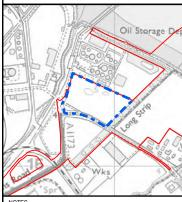
THIS DOCUMENT HAS BEEN PREPARED PURSUANT TO AND SUBJECT TO THE TERMS OF AECOMS APPOINTMENT BY ITS CLIENT. AECOM ACCEPTS NO LIABILITY FOR NY USE OF THIS DOCUMENT OTHER THAN BY ITS ORIGINAL CLIENT OR FOLLOWING AECOMS EXPRESS AGREEMENT TO SUCH USE. AND ONLY FOR THE PURPOSES FOR WHICH IT WAS PEREARED AND PROVIDED.

AECOM

Drawing Number 60673509-ACM-GEN-ZZ-DR-TP-0058 nfrastructure Planning (Applicat Regulations 2009 REGULATION 5(2)(0)



SAFETY, HEALTH AND ENVIRONMENTAL INFORMATION BOX



LEGEND

Order limits

East plot - hydrogen production

Reproduced from Ordnance Survey digital map data © Crown co 2023. All rights reserved. Licence number 0100031673.

DCO APPLICATION

REVISION DETAILS



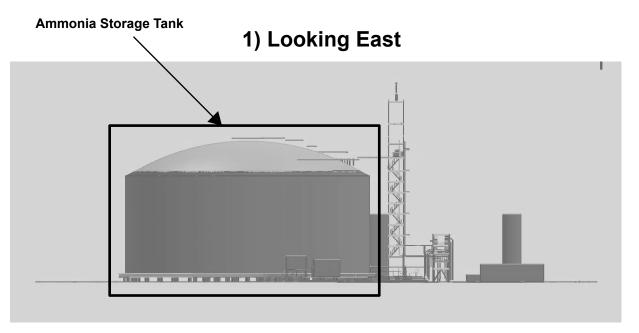
TR030008 IMMINGHAM GREEN **ENERGY TERMINAL**

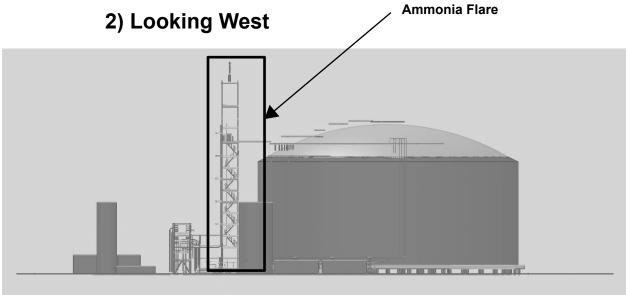
ILLUSTRATIVE SECTIONS AND ELEVATIONS EAST PLOT - HYDROGEN PRODUCTION DOC REF: 4.4

Designed EB	Drawn EB	Checked DF	Verified HW		Date 08/2023		
Internal Proj 60673509	Internal Project No. 60673509			Suitability S3			
Scale @ A3	Scale @ A3			Volume			
N/A			No subdivision is applicable				

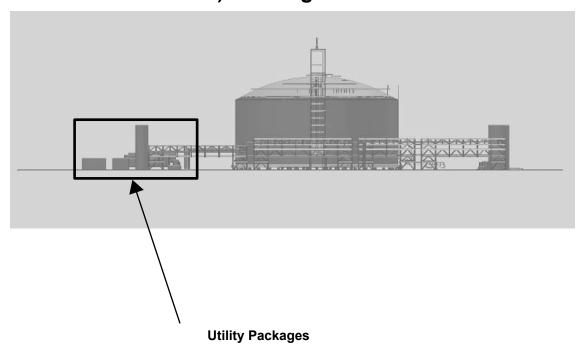
AECOM

Drawing Number 60673509-ACM-GEN-ZZ-DR-TP-0026

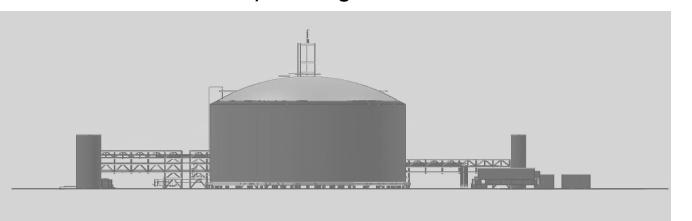




3) Looking North



4) Looking South



SAFETY, HEALTH AND ENVIRONMENTAL INFORMATION BOX

THIS DRAWING IS TO BE USED ONLY FOR THE PURPOSE OF ISSUE THAT IT WAS ISSUED FOR AND IS SUBJECT TO AMENDMENT.

EXCEPTIONAL RISKS RELATING TO THE WORKS ASSOCIATED WITH THIS DRAWING ARE IDENTIFIED BELOW.



THIS DRAWING IS TO BE READ IN CONJUNCTION WITH ALL OTHER RELEVANT DOCUMENTATION.

LEGEND

Order limits

East plot - hydrogen storage

Reproduced from Ordnance Survey digital map data @ Crown copyright 2023. All rights reserved. Licence number 0100031673.

DCO APPLICATION

REVISION DETAILS



TR030008 IMMINGHAM GREEN **ENERGY TERMINAL**

ILLUSTRATIVE SECTIONS AND ELEVATIONS EAST PLOT - HYDROGEN STORAGE DOC REF: 4.4

	Designed EB	Drawn EB	Checked DF	Verified HW		Date 08/2023
	Internal Project No. 60673509 Scale @ A3 N/A			Suitability S3		
				Volume No subdiv	ision is apr	olicable

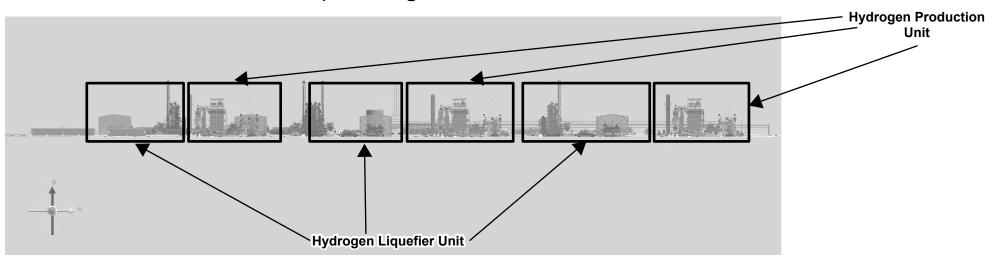
AECOM

Drawing Number 60673509-ACM-GEN-ZZ-DR-TP-0027 nfrastructure Planning (Applicat Regulations 2009 REGULATION 5(2)(0)


1) Looking East




2) Looking West



3) Looking North



4) Looking South



SAFETY, HEALTH AND ENVIRONMENTAL INFORMATION BOX





DCO APPLICATION

DCO APPLICATION	EB AL	31/08/2023	
REVISION DETAILS	Ву	Date	



TR030008 IMMINGHAM GREEN **ENERGY TERMINAL**

ILLUSTRATIVE SECTIONS AND ELEVATIONS WEST PLOT DOC REF: 4.4

Designed EB	Drawn EB	Checked DF	Verified HW	Approved AL	Date 08/2023
Internal Project No. 60673509			Suitability S3		
Scale @ A3 N/A			Volume No subdiv	ision is app	olicable

AECOM

Drawing Number 60673509-ACM-GEN-ZZ-DR-TP-0028